# ARBOR | CREEK®

CABINETRY





### Quality Cabinetry. Endless Appeal.

*Introducing Arbor Creek Cabinetry*—the latest from Cabinetworks Group. Borne from decades of experience in the channel, Arbor Creek offers quality construction and design appeal for large scale multi-family projects. From our framed and frameless options to our vast array of fantastic finishes, the Arbor Creek product line can meet the needs of any project concept, style, and budget.

Each customer and project are different, but every multi-family development follows a similar road to completion. Arbor Creek's sales and support teams bring the expertise and capabilities needed to help you tackle the challenges of even the biggest projects. Plus, with capabilities from coast to coast, we deliver the same great quality no matter the project location.

Created with the purpose of providing an excellent product and experience to distributors serving the multi-family industry, we're excited to help you discover Arbor Creek.





Conroe Frameless Thermofoil Laminate in Grey Cashmere and Fashion Grey




Mazon Full Overlay Thermofoil Laminate in Bianco White



Nolin Half Overlay Maple in Coffee

### Framed and Frameless Cabinetry

The freedom of flexibility. Arbor Creek is pleased to offer partners the choice of both framed and frameless cabinet construction, because every project is different.



With a variety of door styles—including flat panel, raised panel, Shaker, and slab—available in half or full overlay, our framed options can elevate designs from classic to contemporary. Within our framed product line, we offer finishes in paint, stain, and thermofoil laminate.



When projects call for a more contemporary design, consider Arbor Creek's frameless alternatives. Pair flat panel, Shaker, or slab options with paint, thermofused melamine, or thermofoil laminate finishes, to create looks that last at a variety of price points.



## **FRAMED**



### FRAMED FINISH OFFERING

### **PAINTS**



### **STAINS**



### THERMOFOIL LAMINATES



Bianco White

Grey Cloud

### **Hammond**

Featuring a wide Shaker design, Arbor Creek's Hammond door embodies old world elegance reminiscent of handmade furniture. Sleek lines and quality finishes further enhance its simple, clean appeal.


Maple Pecan



### **FRAMED**

- 3/4" thick door frames and drawer fronts
- Shaker door with 3" rails and stiles
- Veneer flat center panel, HDF door for paint finishes
- Assembled with 5-piece mortise and tenon joinery
- Slab drawer fronts; full overlay style available with a 5-piece drawer front option
- Available in half overlay and full overlay

### STAINED FINISHES



Espresso



### **Holston**

Classic Shaker styling is the hallmark of Arbor Creek's Holston door. Subtle features like beveled inner rails add welcome refinement to this timeless look.

Maple Pecan



### **FRAMED**

- 3/4" thick door frames and drawer fronts
- Shaker door with 2-1/4" rails and stiles
- Veneer flat center panel, HDF door for paint finishes
- Assembled with 5-piece mortise and tenon joinery
- Slab drawer fronts
- Available in half overlay and full overlay

### STAINED FINISHES



### **PAINT FINISHES**

Espresso



## **Nolin**

Precision mitered and featuring beveled edges that eliminate the need for hardware, Arbor Creek's Nolin door offers a tasteful profile in a variety of finishes.

Maple Pecan



### **FRAMED**

- 3/4" thick door frames and drawer fronts
- 1-7/8" rails and stiles
- Veneer flat center panel
- Assembled with miter construction
- Slab drawer fronts
- Available in half overlay

### STAINED FINISHES






Espresso

# **Selway**

Arbor Creek craftsmanship has brought new life to a classic style: Selway. Featuring mortise and tenon construction, the attractive Selway door is the perfect addition to any space.

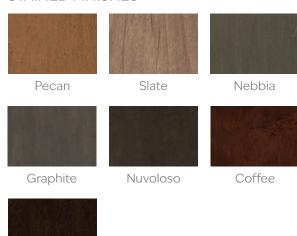
Maple Pecan



### **FRAMED**

- 3/4" thick door frames and drawer fronts
- 2-1/4" rails and stiles
- Veneer flat center panel for stained products; painted center panel may be veneer or MDF
- Assembled with 5-piece mortise and tenon joinery
- Slab drawer fronts
- Available in half overlay and full overlay
- Painted doors use hardwood material

### STAINED FINISHES



### PAINT FINISHES

Espresso



## Sayers

With its raised panel design, Arbor Creek's Sayers cabinet door offers homeowners the comfort and warmth of enduring style.


Maple Pecan



### **FRAMED**

- 3/4" thick door frames and drawer fronts
- 2-1/4" rails and stiles
- Veneer raised center panel for stained products; painted center panel may be veneer or MDF
- Assembled with 5-piece mortise and tenon joinery
- Slab drawer fronts
- Available in half overlay and full overlay
- Painted doors use hardwood material

### STAINED FINISHES



Espresso



## Vernon

The Vernon features contemporary lines that lend a refreshing, stately appearance to any space. The solid slab doors have exceptionally consistent and beautifully colored grain.

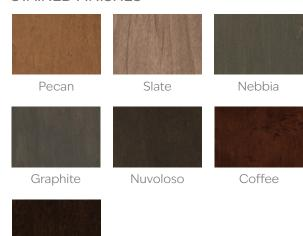
Maple Pecan



### **FRAMED**

- 3/4" thick doors and drawer fronts
- Slab door style
- Solid wood door for stain finishes; solid wood door for paint finishes
- Slab drawer fronts
- Available in half overlay and full overlay

### STAINED FINISHES



### Espresso



### Laurel

Highlighted by contemporary lines and finished with real wood veneer, Arbor Creek's Laurel cabinet door can deliver clean, refreshing, consistent style to any space.


Maple Pecan



### **FRAMED**

- 5/8" thick doors and drawer fronts
- Slab door style; veneer edgebanded door for stain finishes; HDF door for paint finishes
- Slab drawer fronts
- Available in full overlay

### STAINED FINISHES



### **PAINT FINISHES**

Espresso



### Mazon

Quintessential Shaker simplicity, and cabinet construction that stands the test of time. Arbor Creek's Mazon door is built with a preformed core wrapped in Thermofoil, delivering form, function, and a long-lasting look

Thermofoil Laminate Grey Cloud



### **FRAMED**

- 5/8" thick door frames and drawer fronts
- Shaker style Thermofoil laminate door with 2-1/4" rails and stiles
- Slab drawer fronts
- Available in full overlay
- Doors are backed with white low pressure melamine

### THERMOFOIL FINISHES



Grey Cloud

Bianco White



## **FRAMELESS**



### FRAMELESS FINISH OFFERING

### **PAINTS**




Winter Bark

### THERMOFUSED MELAMINES



Graphite

### THERMOFOIL LAMINATES





Charcoal

### **Hammond**

Featuring a wide Shaker design, Arbor Creek's Hammond door embodies old world elegance reminiscent of handmade furniture. Sleek lines and quality finishes further enhance its simple, clean appeal.

Paint Grade Dove Grey



### **FRAMELESS**

- 3/4" thick door frames and drawer fronts
- Shaker door with 3" rails and stiles
- HDF door
- Assembled with 5-piece mortise and tenon joinery
- Available with slab or 5-piece drawer fronts



## Holston

Classic Shaker styling is the hallmark of Arbor Creek's Holston door. Subtle features like beveled inner rails add welcome refinement to this timeless look.

Paint Grade Dove Grey



### **FRAMELESS**

- 3/4" thick door frames and drawer fronts
- Shaker door with 2-1/4" rails and stiles
- HDF door
- Assembled with 5-piece mortise and tenon joinery
- Slab drawer fronts



# **Selway**

Arbor Creek craftsmanship has brought new life to a classic style: Selway. Featuring mortise and tenon construction, the attractive Selway door is the perfect addition to any space.

Paint Grade Dove Grev



### **FRAMELESS**

- 3/4" thick door frames and drawer fronts
- 2-1/4" rail and stiles
- Hardwood rails and stiles; center panel may be MDF or veneer
- Assembled with 5-piece mortise and tenon joinery
- Slab drawer fronts



## Laurel

Highlighted by contemporary lines, Arbor Creek's Laurel cabinet door can deliver clean, refreshing, consistent style to any space.

### Paint Grade Dove Grey



### **FRAMELESS**

- 5/8" thick doors and drawer fronts
- HDF slab door
- Slab drawer fronts



## **Anderson**

Crisp, modern, and durable design. Using high-pressure thermofused melamine, Arbor Creek's Anderson door delivers a clean look built to last.

Thermofused Melamine Grey Cashmere



### **FRAMELESS**

- 5/8" thick doors and drawer fronts
- Features thermofused melamine on the front and back sides of doors
- Slab drawer fronts

### THERMOFUSED MELAMINE FINISHES





Graphite

### Conroe


Cutting edge construction meets bold styling with Arbor Creek's Conroe cabinet door. Featuring a preformed core wrapped in rigid Thermofoil, Conroe can provide homeowners with years of consistent color and reliability.

Thermofoil Laminate Exotic White

## FRAMELESS 3/4" thick doors

- 3/4" thick doors and drawer fronts
- Thermofoil laminate slab door style
- Slab drawer fronts
- Doors are backed with white low pressure melamine


### THERMOFOIL FINISHES



# Adley

Quintessential Shaker simplicity, and cabinet construction that stands the test of time. Arbor Creek's Adley door is built with a preformed core wrapped in Thermofoil, delivering form, function, and a long-lasting look.

Thermofoil Laminate Fashion Grey



### **FRAMELESS**

- 3/4" thick door frames and drawer fronts
- Shaker style Thermofoil laminate door with 2" rails and stiles
- Slab drawer fronts
- Doors are backed with white low pressure melamine

### THERMOFOIL FINISHES







CABINETRY



### WWW.ARBORCREEKCABINETS.COM

Actual colors may vary slightly due to variations in screen color. For full color accuracy, please view a sample. Material dimensions listed may vary slightly from actual dimensions of the product. Construction and assembly methods may vary from what is shown in samples and imagery, but do not affect performance standards of products.





